



T

Punch.ev

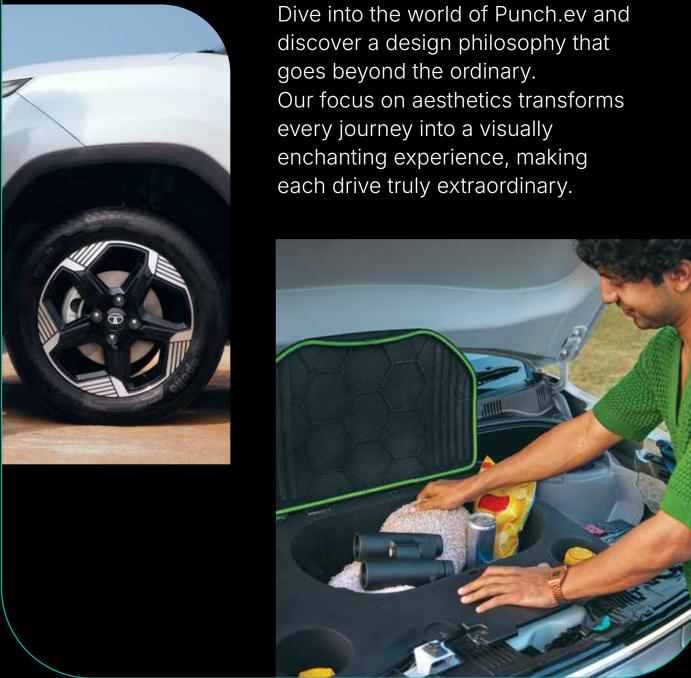
# introducing **Punch.ev**





# beyond — design







### — exterior



#### smart — digital DRLs

Be it day or night, stand out as you go beyond.



#### auto LED — projector headlamps

Go beyond with hassle-free auto headlamps for crystal clear visibility even at night.



#### sequential front — side indicators

Add a touch of class to every turn you make.

#### frunk<sup>1</sup> —

Level up your storage game with the Frunk – a front storage designed for all your essentials.





## electric ORVM with — auto fold

Add style and function with mirrors that automatically fold.

#### front LED fog lamps with — cornering function

Navigate with confidence using advanced Front LED Fog Lamps with cornering function.





#### electric front - charging lid

Power up in style.

#### shark — fin antenna

Amp up style and functionality with the smart Shark Fin Antenna.





**R16 diamond** - cut alloys

Roll in style beyond everyday with R16 Alloy Wheels.

### — interior



### digital — dashboard

Premium experience with multi layered dashboard and phygital touch-points.



### smart digital — steering wheel

Elevate the in-cabin experience with Digital Steering Wheel with illuminated logo at the centre.



#### jeweled control knob

Add a touch of finesse to every shift with the stylish Jeweled Control Knob.

#### phygital control panel

Physical and digital controls integrated for an ergonomic and aesthetic appeal.





steering —

## For a focused driving experience.



#### mood — lights

Go beyond just playing music. Set your mood and sync seamlessly with the rhythm of your favourite track.

#### illuminated cooled — glove box

Keep things cool while you're on the go.





auto —

#### dimming IRVM

## Say no to distracting flashes.

## beyond — safety





Introducing Punch.ev, your reliable companion ensuring safety as you venture beyond everyday. Because with Punch.ev, safety is your constant travel mate on the road less ordinary.





#### 360° surround view — camera system

Park easy with eyes all around. The 360° Surround View Camera System gives you a perspective beyond everyday.

#### blind spot — view monitor

Boost up your visibility and go beyond.






EPB with — auto hold

Simply enhance safety and convenience on your busy city drives.



#### SOS calling — function<sup>###</sup>

A feature we hope you'd never have to use.



Stay protected with the safety cocoon of 6 Airbags as standard.





#### hill — descent control

Navigate downhill confidently with Hill Descent Control.

#### hill — hold control

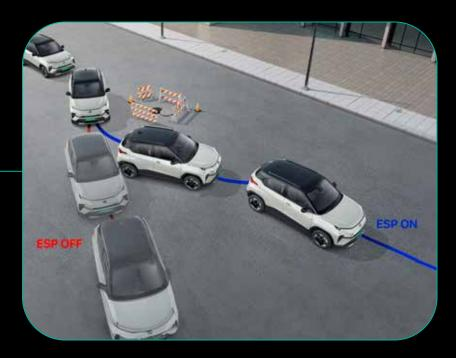
## Conquer uphill terrains effortlessly with Hill Hold Control.





#### all 4 disc — brakes

Enhance braking efficiency for more control.



#### ESP —

Drive confidently with Electronic Stability Program (ESP) that comes standard in Punch.ev.



#### ISOFIX —

Secure ISOFIX anchorage for added child safety.



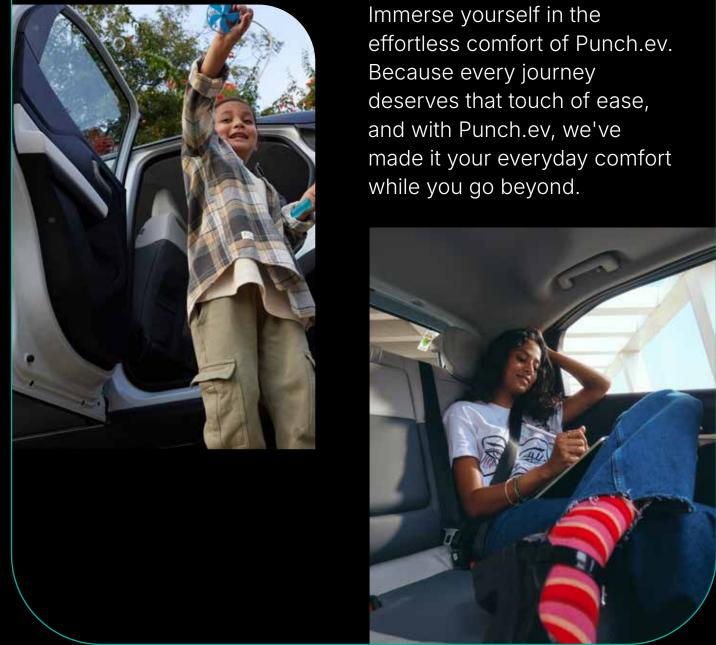
#### — BNCAP 5-star rating

- 31.46/32 in Adult Occupancy Protection\*
- 45/49 in Child Occupancy Protection\*



# beyond — comfort









#### air purifier with — AQI display

Thanks to the Air Purifier you can now make sure you breathe clean and fresh air.



#### front ventilated — seats

Comfort takes centre stage with ultra bolstered Ventilated Front Seats.



#### USB type C fast charging port

Power up all your gadgets while on-the-go.

#### 90° opening — doors

Walking in and out of your car has never felt easier with 90° Opening Doors.





#### voice assisted — electric sunroof

Invite the sun to your journeys by day, and the moon to your escapades at night.



#### cruise — control

Enjoy relaxed driving with Cruise Control for journeys that take you beyond.



#### rain sensing wipers

Eliminate the hassle of unpredictable showers with Rain Sensing Wipers.

#### rear wiper and — auto defogger

Nothing should come in between you and an unhindered driving experience.





### 4 speakers & — 2 tweeters

Immerse yourself in quality sound with a system featuring 4 Speakers and 2 Tweeters.



#### 366 litre boot space

For all your belongings and beyond. We've got room for all of it!

## beyond technology





Discover the groundbreaking tech





#### Arcade.ev — app suite~

Arcade.ev will definitely spice up the entertainment factor in your already great in-car experience.



#### 26.03 cm digital — cockpit

The intuitive Digital Cockpit, with multi-dial view.




#### 26.03 cm HD infotainment — by HARMAN

Enjoy an immersive experience with the 26.03 cm HD Infotainment System by HARMAN.

#### wireless Android Auto<sup>™</sup>& — Apple CarPlay<sup>™</sup>

Stay connected wirelessly with Android Auto<sup>™</sup> and Apple CarPlay<sup>™</sup>.





multiple voice assistants ("Hey Tata", Alexa, Siri, Google Assistant)

Interact seamlessly with Multiple Voice Assistants.

W 1.

## wireless — smartphone charger

Don't get tangled up in wires. Power up your devices with the Wireless Smartphone Charger.



## beyond performance





Unleash the dynamic performance that resides within the heart of Punch.ev, where power and efficiency converge to transcend the ordinary driving experience.





#### paddle shifters for multi — mode regen

Enjoy single pedal like drive while adding range to your journey.



#### multi drive modes — eco, city & sport

Match your drive with your mood. Eco, City, or Sport, choose as you like.

#### acti.ev — architecture

Unparalleled efficiency powered by the cutting-edge acti.ev Architecture.





#### liquid cooled — IP67 battery pack

Long lasting battery, suited for Indian conditions.

#### power — electronics

Smart algorithms to control vehicle electronics.





#### motor — type

Enjoy the efficiency of a Permanent Magnet Synchronous Motor.

#### power —

Experience the thrill of 90 kW power, delivering a performance beyond everyday.

#### instant — torque

Feel the electrifying rush of 190 Nm of instant torque and accelerate beyond everyday.

## beyond - power







#### • DC — fast charger

Charge quickly. SOC 10% - 80% in 56<sup>4</sup> minutes.

#### • 7.2 kW AC<sup>++</sup> home — wall box charger

Charge conveniently at home. SOC 10%-100% in 3.6<sup>A</sup> hours and 5<sup>A</sup> hours for Long Range.

#### • AC home — wall box charger

Charge efficiently. SOC 10%-100% in 9.4<sup>A</sup> hours and 13.5<sup>A</sup> hours for Long Range.

#### • 15A portable — charger

Charge anywhere from a 15A socket. SOC 10%-100% in

9.4<sup>A</sup> hours and 13.5<sup>A</sup> hours for Long Range.

	Punch.ev - technical specifications and features		
Punch.ev Punch.ev LR			
electric drivetrain			
Motor (Type)	Permanent Magnet	Synchronous Motor	
Electric Motor Power (kW)	60	90	
Electric Motor Torque (Nm)	114	190	
Multi Drive Modes			
	City & Sport Mode	Eco, City & Sport Mode	
Battery Pack (kWh)	25 35		
Thermal Management System	Liquid Cooled System		
Ingress Protection for Motor & Battery Pack			
Acceleration (0-100 km/h in sec)	13.5 <sup>°</sup>	9.5^	
Emission	Zero Tailpipe Emission		
smart drive features			
Smart Regenerative Braking	Multi-Mode Regenerative Braking I 4 Levels (Level 0 - 1 - 2 - 3) 0 - No Regen I 3 - Max Regen		
Paddle Shifters to Control Regen Modes	🗸 (Not available in Smart)	✓	
Customizable Single Pedal Drive	~	✓	
dimensions			
Length x Width x Height (mm)	3857 x 1742 x 1633		
Wheelbase (mm)	2445		
Unladen Ground Clearance (mm)	190		
Boot space (Litre)	366		
steering			
	Electrically D	ower Accieted	
Steering	Electrically Power Assisted <5		
Turning Circle Radius (m)		.5	
brakes			
Front, Rear	Front - Disc, Rear - Drum	All - Disc	
suspension			
Front Suspension	Independent, Lower Wishbone, McPherson Strut with Coil Spring		
Rear Suspension	Semi-independent Twist Beam With Coil Spring And Shock		
Absorber wheels & tyres		s & tyres	
	185/70 R15		
Size	195/60 R16	195/60 R16	
	(Only in Empowered)		
Low Rolling Resistance Tires	✓	~	
charging			
Charging Standard		S2	
	Y	es	
Charging Standard	Y Home, 3.3 kW AC Wall B	es ox, 7.2 kW AC++ Wall Box,	
Charging Standard Portable Charging Cable Charging Options	Y Home, 3.3 kW AC Wall B DC Fast	es ox, 7.2 kW AC++ Wall Box, Charger	
Charging Standard Portable Charging Cable Charging Options Charger Type Included	Y Home, 3.3 kW AC Wall B	es ox, 7.2 kW AC++ Wall Box,	
Charging Standard Portable Charging Cable Charging Options Charger Type Included Estimated Regular Charging Time	Y Home, 3.3 kW AC Wall B DC Fast 3.3 kW AC Wall Box	es ox, 7.2 kW AC++ Wall Box, Charger 3.3 kW or 7.2 kW AC++ Wall Box	
Charging Standard Portable Charging Cable Charging Options Charger Type Included Estimated Regular Charging Time (SOC 10% to 100% from any	Y Home, 3.3 kW AC Wall B DC Fast	es ox, 7.2 kW AC++ Wall Box, Charger	
Charging Standard Portable Charging Cable Charging Options Charger Type Included Estimated Regular Charging Time (SOC 10% to 100% from any 15A plug point)	Y Home, 3.3 kW AC Wall B DC Fast 3.3 kW AC Wall Box	es ox, 7.2 kW AC++ Wall Box, Charger 3.3 kW or 7.2 kW AC++ Wall Box	
Charging Standard Portable Charging Cable Charging Options Charger Type Included Estimated Regular Charging Time (SOC 10% to 100% from any 15A plug point) Estimated AC Fast Charging Time	Y Home, 3.3 kW AC Wall B DC Fast 3.3 kW AC Wall Box ~ 9.4 <sup>*</sup> hr	es ox, 7.2 kW AC <sup>++</sup> Wall Box, Charger 3.3 kW or 7.2 kW AC <sup>++</sup> Wall Box ~ 13.5 <sup>4</sup> hr	
Charging Standard Portable Charging Cable Charging Options Charger Type Included Estimated Regular Charging Time (SOC 10% to 100% from any 15A plug point) Estimated AC Fast Charging Time (SOC 10% to 100% from 7.2 kW	Y Home, 3.3 kW AC Wall B DC Fast 3.3 kW AC Wall Box	es ox, 7.2 kW AC++ Wall Box, Charger 3.3 kW or 7.2 kW AC++ Wall Box	
Charging Standard Portable Charging Cable Charging Options Charger Type Included Estimated Regular Charging Time (SOC 10% to 100% from any 15A plug point) Estimated AC Fast Charging Time (SOC 10% to 100% from 7.2 kW AC** Fast Charger)	Y Home, 3.3 kW AC Wall B DC Fast 3.3 kW AC Wall Box ~ 9.4 <sup>*</sup> hr	es ox, 7.2 kW AC <sup>++</sup> Wall Box, Charger 3.3 kW or 7.2 kW AC <sup>++</sup> Wall Box ~ 13.5 <sup>4</sup> hr	
Charging Standard Portable Charging Cable Charging Options Charger Type Included Estimated Regular Charging Time (SOC 10% to 100% from any 15A plug point) Estimated AC Fast Charging Time (SOC 10% to 100% from 7.2 kW AC** Fast Charger) Estimated DC Fast Charging Time	Y Home, 3.3 kW AC Wall B DC Fast 3.3 kW AC Wall Box ~ 9.4 <sup>4</sup> hr ~ 3.6 <sup>4</sup> hr	es ox, 7.2 kW AC <sup>++</sup> Wall Box, Charger 3.3 kW or 7.2 kW AC <sup>++</sup> Wall Box ~ 13.5 <sup>^</sup> hr ~ 5 <sup>^</sup> hr	
Charging Standard Portable Charging Cable Charging Options Charger Type Included Estimated Regular Charging Time (SOC 10% to 100% from any 15A plug point) Estimated AC Fast Charging Time (SOC 10% to 100% from 7.2 kW AC** Fast Charger) Estimated DC Fast Charging Time (SOC 10% to 80% from 50 kW	Y Home, 3.3 kW AC Wall B DC Fast 3.3 kW AC Wall Box ~ 9.4 <sup>*</sup> hr	es ox, 7.2 kW AC <sup>++</sup> Wall Box, Charger 3.3 kW or 7.2 kW AC <sup>++</sup> Wall Box ~ 13.5 <sup>^</sup> hr	
Charging Standard Portable Charging Cable Charging Options Charger Type Included Estimated Regular Charging Time (SOC 10% to 100% from any 15A plug point) Estimated AC Fast Charging Time (SOC 10% to 100% from 7.2 kW AC** Fast Charger) Estimated DC Fast Charging Time (SOC 10% to 80% from 50 kW DC Fast Charger)	Y Home, 3.3 kW AC Wall B DC Fast 3.3 kW AC Wall Box ~ 9.4 <sup>4</sup> hr ~ 3.6 <sup>4</sup> hr	es ox, 7.2 kW AC <sup>++</sup> Wall Box, Charger 3.3 kW or 7.2 kW AC <sup>++</sup> Wall Box ~ 13.5 <sup>^</sup> hr ~ 5 <sup>^</sup> hr	
Charging Standard Portable Charging Cable Charging Options Charger Type Included Estimated Regular Charging Time (SOC 10% to 100% from any 15A plug point) Estimated AC Fast Charging Time (SOC 10% to 100% from 7.2 kW AC** Fast Charger) Estimated DC Fast Charging Time (SOC 10% to 80% from 50 kW DC Fast Charger) warranty	Y Home, 3.3 kW AC Wall B DC Fast 3.3 kW AC Wall Box ~ 9.4 <sup>4</sup> hr ~ 3.6 <sup>4</sup> hr ~ 56 <sup>4</sup> mins	es ox, 7.2 kW AC <sup>++</sup> Wall Box, Charger 3.3 kW or 7.2 kW AC <sup>++</sup> Wall Box ~ 13.5 <sup>^</sup> hr ~ 5 <sup>^</sup> hr ~ 56 <sup>^</sup> mins	
Charging Standard Portable Charging Cable Charging Options Charger Type Included Estimated Regular Charging Time (SOC 10% to 100% from any 15A plug point) Estimated AC Fast Charging Time (SOC 10% to 100% from 7.2 kW AC** Fast Charger) Estimated DC Fast Charging Time (SOC 10% to 80% from 50 kW DC Fast Charger) warranty Battery Pack and Motor Warranty	Y Home, 3.3 kW AC Wall B DC Fast 3.3 kW AC Wall Box ~ 9.4 <sup>4</sup> hr ~ 3.6 <sup>4</sup> hr ~ 56 <sup>4</sup> mins 8 Year or 1,60,000 km	es ox, 7.2 kW AC <sup>++</sup> Wall Box, Charger 3.3 kW or 7.2 kW AC <sup>++</sup> Wall Box ~ 13.5 <sup>^</sup> hr ~ 5 <sup>^</sup> hr ~ 56 <sup>^</sup> mins	
Charging Standard Portable Charging Cable Charging Options Charger Type Included Estimated Regular Charging Time (SOC 10% to 100% from any 15A plug point) Estimated AC Fast Charging Time (SOC 10% to 100% from 7.2 kW AC** Fast Charger) Estimated DC Fast Charging Time (SOC 10% to 80% from 50 kW DC Fast Charger) warranty Battery Pack and Motor Warranty Vehicle Warranty	Y Home, 3.3 kW AC Wall B DC Fast 3.3 kW AC Wall Box ~ 9.4 <sup>4</sup> hr ~ 3.6 <sup>4</sup> hr ~ 56 <sup>4</sup> mins 8 Year or 1,60,000 km	es ox, 7.2 kW AC <sup>++</sup> Wall Box, Charger 3.3 kW or 7.2 kW AC <sup>++</sup> Wall Box ~ 13.5 <sup>4</sup> hr ~ 5 <sup>4</sup> hr ~ 56 <sup>4</sup> mins	
Charging Standard Portable Charging Cable Charging Options Charger Type Included Estimated Regular Charging Time (SOC 10% to 100% from any 15A plug point) Estimated AC Fast Charging Time (SOC 10% to 100% from 7.2 kW AC++ Fast Charger) Estimated DC Fast Charging Time (SOC 10% to 80% from 50 kW DC Fast Charger) warranty Battery Pack and Motor Warranty Vehicle Warranty driving range	Y Home, 3.3 kW AC Wall B DC Fast 3.3 kW AC Wall Box ~ 9.4 <sup>4</sup> hr ~ 3.6 <sup>4</sup> hr ~ 56 <sup>4</sup> mins 8 Year or 1,60,000 km	es ox, 7.2 kW AC <sup>++</sup> Wall Box, Charger 3.3 kW or 7.2 kW AC <sup>++</sup> Wall Box ~ 13.5 <sup>A</sup> hr ~ 5 <sup>A</sup> hr ~ 56 <sup>A</sup> mins	
Charging Standard Portable Charging Cable Charging Options Charger Type Included Estimated Regular Charging Time (SOC 10% to 100% from any 15A plug point) Estimated AC Fast Charging Time (SOC 10% to 100% from 7.2 kW AC++ Fast Charger) Estimated DC Fast Charging Time (SOC 10% to 80% from 50 kW DC Fast Charger) warranty Battery Pack and Motor Warranty Vehicle Warranty driving range Certified Full Charge Range	Y Home, 3.3 kW AC Wall B DC Fast 3.3 kW AC Wall Box ~ 9.4 <sup>A</sup> hr ~ 3.6 <sup>A</sup> hr ~ 56 <sup>A</sup> mins 8 Year or 1,60,000 km 3 Year or 1,25,000 km	es ox, 7.2 kW AC <sup>++</sup> Wall Box, Charger 3.3 kW or 7.2 kW AC <sup>++</sup> Wall Box ~ 13.5 <sup>A</sup> hr ~ 5 <sup>A</sup> hr ~ 56 <sup>A</sup> mins	
Charging Standard Portable Charging Cable Charging Options Charger Type Included Estimated Regular Charging Time (SOC 10% to 100% from any 15A plug point) Estimated AC Fast Charging Time (SOC 10% to 100% from 7.2 kW AC++ Fast Charger) Estimated DC Fast Charging Time (SOC 10% to 80% from 50 kW DC Fast Charger) warranty Battery Pack and Motor Warranty Vehicle Warranty driving range Certified Full Charge Range (MIDC Part 1 + Part 2)	Year or 1,60,000 km 3 Year or 1,25,000 km 265#	es ox, 7.2 kW AC <sup>++</sup> Wall Box, Charger 3.3 kW or 7.2 kW AC <sup>++</sup> Wall Box ~ 13.5 <sup>A</sup> hr ~ 5 <sup>A</sup> hr ~ 56 <sup>A</sup> mins (whichever is earlier) (whichever is earlier) (whichever is earlier)	
Charging Standard Portable Charging Cable Charging Options Charger Type Included Estimated Regular Charging Time (SOC 10% to 100% from any 15A plug point) Estimated AC Fast Charging Time (SOC 10% to 100% from 7.2 kW AC++ Fast Charger) Estimated DC Fast Charging Time (SOC 10% to 80% from 50 kW DC Fast Charger) warranty Battery Pack and Motor Warranty Vehicle Warranty driving range Certified Full Charge Range	Y Home, 3.3 kW AC Wall B DC Fast 3.3 kW AC Wall Box ~ 9.4 <sup>A</sup> hr ~ 3.6 <sup>A</sup> hr ~ 56 <sup>A</sup> mins 8 Year or 1,60,000 km 3 Year or 1,25,000 km	es ox, 7.2 kW AC <sup>++</sup> Wall Box, Charger 3.3 kW or 7.2 kW AC <sup>++</sup> Wall Box ~ 13.5 <sup>A</sup> hr ~ 5 <sup>A</sup> hr ~ 56 <sup>A</sup> mins	
Charging Standard Portable Charging Cable Charging Options Charger Type Included Estimated Regular Charging Time (SOC 10% to 100% from any 15A plug point) Estimated AC Fast Charging Time (SOC 10% to 100% from 7.2 kW AC** Fast Charger) Estimated DC Fast Charging Time (SOC 10% to 80% from 50 kW DC Fast Charger) Warranty Battery Pack and Motor Warranty Vehicle Warranty driving range Certified Full Charge Range (MIDC Part 1 + Part 2)	Year or 1,60,000 km 3 Year or 1,25,000 km 265#	es ox, 7.2 kW AC <sup>++</sup> Wall Box, Charger 3.3 kW or 7.2 kW AC <sup>++</sup> Wall Box ~ 13.5 <sup>A</sup> hr ~ 5 <sup>A</sup> hr ~ 56 <sup>A</sup> mins (whichever is earlier) (whichever is earlier) (whichever is earlier)	
Charging Standard Portable Charging Cable Charging Options Charger Type Included Estimated Regular Charging Time (SOC 10% to 100% from any 15A plug point) Estimated AC Fast Charging Time (SOC 10% to 100% from 7.2 kW AC++ Fast Charger) Estimated DC Fast Charging Time (SOC 10% to 80% from 50 kW DC Fast Charger) warranty Battery Pack and Motor Warranty Vehicle Warranty Vehicle Warranty driving range Certified Full Charge Range (MIDC Part 1 + Part 2) Range (km) C75	Ye Home, 3.3 kW AC Wall B DC Fast 3.3 kW AC Wall Box $\sim 9.4^{4}$ hr $\sim 3.6^{4}$ hr $\sim 56^{4}$ mins 8 Year or 1,60,000 km 3 Year or 1,25,000 km 190-210 <sup>4</sup>	es ox, 7.2 kW AC <sup>++</sup> Wall Box, Charger 3.3 kW or 7.2 kW AC <sup>++</sup> Wall Box ~ 13.5 <sup>A</sup> hr ~ 5 <sup>A</sup> hr ~ 56 <sup>A</sup> mins (whichever is earlier) (whichever is earlier) (whichever is earlier)	
Charging Standard Portable Charging Cable Charging Options Charger Type Included Estimated Regular Charging Time (SOC 10% to 100% from any 15A plug point) Estimated AC Fast Charging Time (SOC 10% to 100% from 7.2 kW AC++ Fast Charger) Estimated DC Fast Charging Time (SOC 10% to 80% from 50 kW DC Fast Charger) warranty Battery Pack and Motor Warranty Vehicle Warranty driving range Certified Full Charge Range (MIDC Part 1 + Part 2) Range (km) C75 safety	Home, $3.3 \text{ kW}$ AC Wall B         DC Fast $3.3 \text{ kW}$ AC Wall Box $\sim 9.4^{4} \text{ hr}$ $\sim 3.6^{4} \text{ hr}$ $\sim 3.6^{4} \text{ hr}$ $\sim 56^{4} \text{ mins}$ 8 Year or 1,60,000 km         3 Year or 1,25,000 km         265#         190-210 <sup>3</sup> 5 S	es ox, 7.2 kW AC <sup>++</sup> Wall Box, Charger 3.3 kW or 7.2 kW AC <sup>++</sup> Wall Box ~ 13.5 <sup>A</sup> hr ~ 5 <sup>A</sup> hr ~ 56 <sup>A</sup> mins (whichever is earlier) (whichever is earlier) (whichever is earlier) (whichever is earlier)	





#### smart

#### smart

- > LED Headlamps
- Smart Digital DRLs
- > Smart Digital Steering Wheel
- > Fully Automatic Temperature Control
- > Phygital Control Panel
- > Air Purifier
- Multi-mode Regen
- > 6 Airbags
- > Electronic Stability Program
- > ABS with EBD
- > Hill Hold Assist
- > ISOFIX
- itpms
- > Rear Parking Sensor
- > Power Window (Front Doors)
- > Impact Sensing Auto Door Unlock
- > 2 Drive Modes City/Sport
- > R15 Steel Wheels with Cover
- > Height Adjustable Driver Seat
- > Illuminated Cooled Glovebox
- > Electric Tailgate Release
- > ZConnect## & Smart Watch Connectivity^^
- > 3.3 kW AC Wall Box Charger

#### adventure

#### adventure and adventure LR

- in addition to smart+

- > LED Projector Headlamps
- > Sequential Front Side Indicators
- > Welcome & Goodbye Sequence
- > Cruise Control
- > Push Button Start/Stop (PEPS)
- > Electric Adjustable ORVM
- > Front LED Fog Lamps with Cornering Function
- Follow Me Home Headlights
- > Jeweled Control Knob (LR Only)

#### smart +

- in addition to smart
- > Prismatic IRVM
- > Steering Mounted Controls
- > Paddle Shifters for Multi-mode Regen
- > Power Window (All 4 doors)
- > 17.78 cm Infotainment by HARMAN
- > 4 Speakers + 2 Tweeters
- > Android Auto<sup>™</sup> and Apple CarPlay<sup>™</sup>
- Camera Based Reverse Park Assist

#### adventure s and adventure s LR

- in addition to adventure & adventure LR
- > Electric Sunroof
- > Auto Headlamps
- > Rain Sensing Wipers
- > Dual Tone Roof

- Electronic Parking Brake with Autohold (LR Only)
- Multi Drive Modes
  - (City/Sport/Eco) (LR Only)
- > Hill Descent Control (LR Only)
- > All 4 Disc Brakes (LR Only)
- > Hill Hold Control (LR Only)
- > R16 Hyperstyle Steel Wheel (LR Only)
- > Option of 7.2 kW AC<sup>++</sup> Fast Charger (LR Only)

#### empowered and empowered LR

- in addition to adventure and adventure LR
- > Smart Charging Indicator
- > 26.03 cm HD Infotainment by HARMAN
- > 17.78 cm Instrument Cluster
- > Rear Wiper and Auto Defogger
- > Electric ORVM with Auto Fold
- > Auto Dimming IRVM
- > Auto Headlamps
- > Rain Sensing Wipers
- > Roof Rails
- > Front Armrest (LR Only)
- > USB Type C Fast Charging Port
- Shark Fin Antenna
- R16 Diamond Cut Alloys
- > Air Purifier with AQI Display
- > Wireless Android Auto<sup>™</sup> and Apple CarPlay<sup>™</sup>
- > Rear Armrest
- > SOS Calling Function###
- > Leatherette Wrapped Steering Wheel
- > 26.03 cm Digital Cockpit (LR Only)

#### empowered s & empowered s LR

- in addition to empowered & empowered LR
- > Voice Assisted Electric Sunroof
- Mood Lights

#### empowered + and empowered + LR

- in addition to empowered & empowered LR
- > 360° Surround View Camera System
- > Blind Spot View Monitor
- > Arcade.ev App Suite<sup>~</sup>
- > Leatherette Seats
- > Front Ventilated Seats
- > Wireless Smartphone Charger
- > 26.03 cm Digital Cockpit
- > Navigation in Cockpit Driver View Maps
- Multiple Voice Assistants ("Hey Tata", Alexa, Siri, Google Assistant)

#### empowered +s and empowered +s LR

- in addition to empowered+ & empowered+ LR
- > Voice Assisted Electric Sunroof
- Mood Lights
- Frunk<sup>1</sup>

Images and illustrations are indicative and for information purpose only. All features/specifications are not available in all variants and may vary for different variants. Features/specifications are subject to change without prior information. Please consult an authorized Tata Motors dealer for the latest information on features/specifications before deciding to place an order. Colours may not match actual colours due to printing limitations. <sup>A</sup>Under test ambient conditions. <sup>A</sup>As per internal testing data, under test ambient temperature conditions.<sup>\*</sup>ARAI Certified Urban + Extra Urban (MIDC Part 1 + Part 2) under standard testing conditions, actual performance figures may vary depending on various conditions including driving pattern, etc. <sup>4</sup>Estimated real world range as per Internal reference. <sup>##</sup>Customers will be able to utilize ZConnect services for one year from the date of activation. Post completion of one year, customers can subscribe ZConnect by paying subscription fees. <sup>\*</sup>Smart watch is not part of vehicle accessories. <sup>###</sup>Available in select cities. <sup>-</sup>Linked with active ZConnect login. <sup>1</sup>Offered as dealer fitment on select persona only. <sup>\*\*</sup>Limited stocks of ACFC variants. Please check dealer stock before booking Terms and conditions apply.