SPECIFICATIONS

Legender			
Dimensions & Weight	4x4 MT	4x2, 4x4 AT	
Overall [L X W X H]	479.5 cm X 185.5 cm X 183.5 cm		
Wheelbase	274.5 cm		
Min. Turning Radius	580 cm		
Fuel Tank Capacity	80 ((0.080m³)		
Seating Capacity	7N Seater		
Gross Vehicle Weight	2735 kg [4WD]	2610 kg [2WD], 2735 kg [4WD]	
Engine			
Fuel Type	Diesel [^]		
Displacement	2755 cm³ [cc]		
Valve Train	Double Overhead Camshaft [DOHC], 16-Valve		
Charging System	Variable Nozzle Turbocharger with Intercooler		
Cylinder Nos. Layout	4-Cylinder, In-Line		
Max. Output	150 kW [204 PS] (MT) @ 57 s ⁻¹	150 kW [204 PS] (AT) @ 50 - 57 s ⁻¹	
Max. Torque	420 Nm (MT) @ 23 - 57 s ⁻¹	500 Nm (AT) @ 27 - 47 s ⁻¹	
Chassis	420 Mil (Fill) @ 23 37 3	300 Niii (Ni) @ 27 47 3	
	Davida Wishland		
Front Suspension	Double Wishbone		
Rear Suspension Brake Front & Rear	4-Link With Coil Spring		
	Ventilated Discs		
Tyre	265/60 R18 (45.72cm) 4WD		
Stabilizer	Front & Rear Pitch & Bounce Control		
Transmission	Transmission 6MT with iMT	6AT [Sequential Shift + Paddle Shift + Shiftlock]	
Drive Type	4WD	2WD/4WD	
	Auto-Limited	Slip Differential	
Safety & Security			
	VSC [Vehicle Stability Control] with BA	[Brake Assist]	
HAC [Hill Assist Control]			
TRC [Traction Control System]			
	7 (Units) SRS Airbags**		
Seat Belt Reminder (2 rd & 3 rd Row Seats)			
Anti Theft Alarm with Ultrasonic Sensor and Glass Break Sensor			
Front Seats: WIL Concept Seats [Whiplash Injury Lessening]			
Child Restraint System: ISOFIX + Tether Anchor on 2 nd Row			
	Front Row Seatbelts with Pre-Tensioner + Force Limiter		
ABS with EBD			
	Speed Auto Lock with Emergency		
	Impact Absorbing Structure with Pedestrian	Protection Support	
5 . 1 . 5	Emergency Brake Signal		
Exterior Features			
	Split Quad LED Headlamps with Waterfall LED Line Guide Signature		
New Design Split LED Rear Combination Lamps			
	Sequential Turn Indicators [Fr & Rr.]		
	Catamaran Style Front and Rear Bumper		
Sleek and Cool Design Theme Grille with Piano Black Highlights			
Dual Tone Black Roof			
SMART Entry and Push Start/Stop			
	Illuminated Entry System - Puddle Lamps Un	nder Outside Mirror	


	Lege	ender	
	Exterior Features		
	Chrome Plated Door Han	dles and Window Beltline	
	Multi Laver Machine C	Cut Finish Alloy Wheels	
	-	Fog Lamp	
_		g Lamp	
_		eight Adjust Memory and Jam Protection	
	· ·	Side Mirrors with Side Turn Indicators	
		ase and Rear Combination Lamps	
		ase and Rear Combination Lamps	
$\overline{}$	Interior Features / Comfort & Convenience	with Declaration	
	Leather Seats* with Perforation Ventilated Front Seats		
	Dual Tone (Black & Maroon) Upholstery Cobin Wronged in Coft Upholstery Matallia Accounts and Colony Plack Potters and Organization		
	Cabin Wrapped in Soft Upholstery, Metallic Accents and Galaxy Black Patterned Ornamentation Interior Ambient Illumination [Instrument Center Garnish Area, Front Door Trims, Footwell Area]		
	Heat Rejection Glass		
_	Cruise Control Contrast Maroon Stitch Across Interior		
_			
_	Large TFT Multi-Information Display New Optitron Black Dial Combimeter with Illumination Control and White Illumination Bar		
	· · · · · · · · · · · · · · · · · · ·	ion Switches on Steering Wheel	
_		•	
old]	Tilt & Telescopic Steering Column Dual Zone Automatic Climate Control [Dual A/C]		
ck]	Electrochromic Inside Rear View Mirror		
	8.0 DA Touch Screen Audio with Capacitive Switches [BT, USB, Android Auto / Apple CarPlay]		
_	Premium JBL Speakers (11N Speakers Including Subwoofer & Amplifier) - 4WD only		
		SB Port	
	Wireless Smartphone Charger (Not Applicable for all varients)		
	, ,	ox with Soft Armrest	
	Power Windows: All Windows Auto Up/Down with Jam Protection and Electronic Internal Rear View Mirror		
	Cooled Upper Glovebox		
	Power Back Door Access on SMART Key, Back Door and Driver Control		
	Kick Sensor for Back Door Opening (Not Applicable for all varients)		
	Driving Modes: ECO / NORMAL / SPORT Mode		
_	Power Adjust Driver and	d Front Passenger Seats	
_	2 nd Row: 60:40 Split Fold, Slide,	Recline and One-Touch Tumble	
_	3 rd Row: One-Touch Eas	y Space-Up with Recline	
_	Park Assist: Back Monitor, Front an	d Rear Sensors with MID Indication	
_	Power Steering with VFC	C (Variable Flow Control)	
	Off-Road Features	Connected Features*	
	Tough Frame with Exceptional Torsional and Bending Rigidity	Emergency Call - SOS, Auto Collision Notification	
	High [H4] and Low [L4] Range - 4WD Variant	Vehicle Security - Tow Alert	
	DAC [Downhill Assist Control] - 4WD Variant	Remote Check - Odometer, Distance to Empty, Hazard & Head Lamps	
	A-TRC [Active Traction Control]	Vehicle Health e-Care - Warning Malfunction indicator,	

*Materials used are mix of Genuine and Synthetic Leather. **For more details on the functioning of Airbags please refer to the owner's manual.











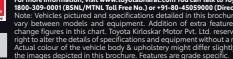















Electronic Drive [2WD/4WD] Control - 4WD Variant

Approach/Departure Angle: 0.51 rad/0.44 rad







Smart Watch Connect, Siri Voice Assistant (iOS) Real Time Service Booking Appointment 20+Additional Features



THE LEGENDER EXUDES PRESTIGE, BEYOND THE SHADOW OF A DOUBT.

THE ELEGANT POISE WITH WHICH IT STANDS, THE FLAIR WITH WHICH IT CARRIES

ITSELF, ALL SUGGEST THAT IT'S BORN WITH HIGH PEDIGREE. NOT SURPRISING WHEN

YOU CONSIDER ITS LINEAGE - THE LAND CRUISER AND PRADO. ENOUGH SAID!











Sharp & Sleek Grille with Catamaran Style Front Bumper



Rear Black Garnish & Catamaran Style Rear Bumper



Split Quad LED with Waterfall LED Line Guide Signature



Dual Ione Black Ro





18" Multi-layered Machine Cut Alloy Wheels





Front & Rear Sequential Turn Indicators



Legender Badge






nterior Contrast Stitching on Steering Wheel



Interior Wood Trim Colour with Galaxy Black Ornamentation



Interior Contrast Stitching on Console Box



Interior Illumination



Wireless Smartphone Charger



Dual Tone Upholstery with Contrast Stitch



Kick Sensor for Power Back Door



Rear USB



Black Dial with White Illumination Bars