











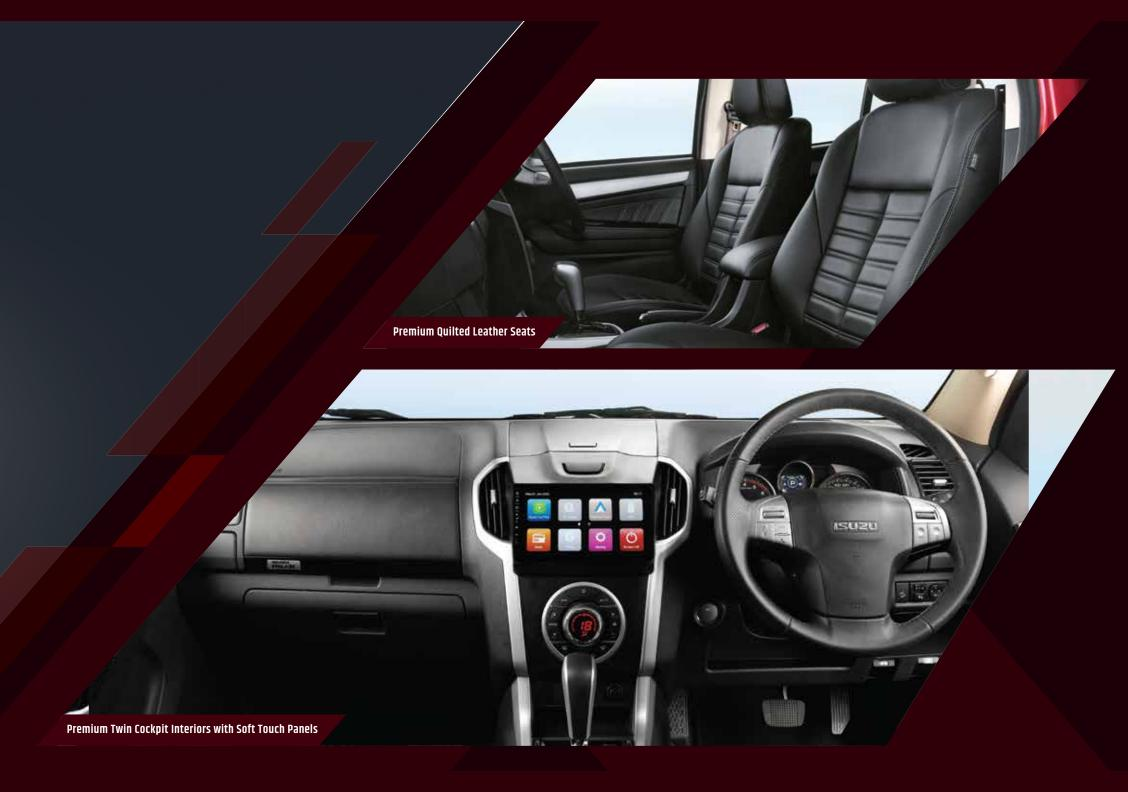


FEEL LIKE KING OF THE ROAD



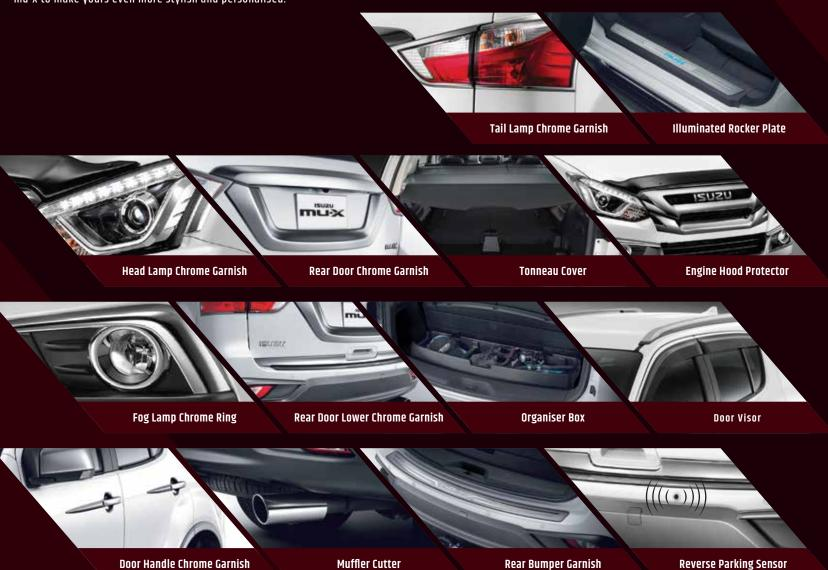
Sporty Lava Black Interiors

Model shown is of 4x4 Automatic



UNMISTAKEABLY YOURS.

Choose from a wide range of accessories designed for the new ISUZU mu-X to make yours even more stylish and personalised.





NO LIMITS TO GROWTH

A true icon of Japanese automotive engineering, ISUZU is bolstered by a legacy that spans over a hundred years. With operations in over 25 countries, it is a true global brand that is coveted in over 100 countries worldwide. Manufactured with the promise of 'engineered for life', today the ISUZU name is synonymous with reliability, durability and long lasting vehicles. Renowned for their fuel efficiency, ISUZU vehicles are also powerful and adventurous to the core. Staying true to this philosophy, ISUZU has grown into a brand that is adored not just by adventure seekers but also by those who believe in superior automotive engineering and unmatched style in their vehicles.

The new ISUZU mu-X too embodies this promise and offers you something that no other vehicle can offer; the freedom to go on any adventure you choose while also giving your family the best in safety and comfort. So, no matter what your passions and pursuits are, with **ISUZU** you **NEVER STOP**.



SPECIFICATIONS & FEATURES

SPECIFICATIONS

0.100		
ENGINE		
Type	4 Cylinder, Common Rail, VGS Turbo Intercooled Diesel	
Engine Displacement	1898 cm³ (cc)	
Max Power	120 kW (163 hp) @ 377 rad/s (3600 rpm)	
Max. Torque	360 Nm @ 209-262 rad/s (2000-2500 rpm)	
Cylinder head	ISUZU-patent special aluminium alloy with double-walled	
	water jacketing	
Cylinder block	Cast iron upper with advanced anti-friction	
	induction-hardened cylinder bores, cast alloy lower	
Valve train	Heavy-duty steel chain-driven dual overhead camshafts	
	(DOHC), roller rockers, 4 valves per cylinder	
Fuel injection	Electronic high pressure common-rail diesel-direct injection (Ddi)	
Air induction	Intercooled Variable Geometry System (VGS)	
Pistons	Diamond-like carbon-coated pistons and injectors	
Emission level	Bharat Stage VI	
TRANSMISSION		
Туре	Automatic with Sequential Shift & Brake Shift Lock	
	Electronically controlled with Adaptive Grade Logic &	
	fuel-saving Lock-up Torque Converter	
	ightarrow Adaptive Grade Logic Control: holds gear in varied-gradient	
	ascents, selects gear on steep descents to hold speed with	
	engine braking	
	→ Uphill & Downhill Drive Control (transmission based)	
	engine braking	

4x4 system	"Terrain Command" control with 'shift-on-the-fly' 2-high ←→4-high selection at up to 100 km/h	
Drivetrain system	Electronic Stability Control (ESC) & Traction Control System (TCS)	
CHASSIS		
Frame	Separate, full-length heavy-duty ladder construction chassis	
Front suspension	Independent, Double wishbone, coil springs, gas shock absorbers, stabiliser bar	
Rear suspension	Penta-link coil suspension, gas shock absorbers, stabiliser bar	
AXLES		
Front	Independent. 4x4: fully floating with outer CV & inner double offset joints	
Rear	Rigid semi-floating banjo with hypoid final drive	
STEERING		
Туре	Speed-sensitive variable capacity power-assisted rack & pinion system	
Adjustment	Tilt-adjustable steering wheel	
BRAKES		
Туре	Power-assisted via 266 mm (10.5 inch) servo unit 4-Channel 4-Sensor Anti-Lock Brake System (ABS) with Electronic Brakeforce Distribution (EBD) & Emergency Brake Assist (EBA)	
Front	300 mm dia ventilated front disc with twin-pot calipers	
Rear	318 mm dia ventilated rear disc	
WHEELS		
Rim	18 x 7J - 33, Diamond-cut Alloy	
Tyre	255 / 60 R18	
Full-size alloy spare wheel		
CAPACITY		
Seating	7 persons	
Fuel Tank	55 L capacity High Density Polyethylene (HDPE) tank	

UTILITY SPACE	
2 nd 8 3 rd row folded flat	1830 L
3 rd row folded flat	878 L
Behind 3 rd row	235 L
PERFORMANCE	
Min. Turning Radius	5.8 m
Max. Gradeability	4x2 mode 25°
	4x4 mode 30°

FEATURES

SAFETY & SECURITY

Idle Stop System (ISS)

4-Channel 4-Sensor Anti-Lock Brake System (ABS) with Electronic Brakeforce Distribution (EBD)

Emergency Brake Assist (EBA)

300 mm Front Ventilated Disc Brakes with Twin-pot Calipers

318 mm Rear Ventilated Disc Brakes

Electronic Stability Control (ESC)

Traction Control System (TCS)

Hill Descent Control (HDC)

6 Airbags : Driver, front passenger, front side and full length curtain

Pre-tensioners with load limiters for front seat belts

3-point retractable seat belts for all seating positions

Emergency locking retractor (ELR) for all seat belts

3 ISOFIX childseat anchorage for 2nd row seats

Automatic door lock release on airbag deployment

High tensile steel body construction with tailor-welded blanks

Anti-intrusion bars inside side doors

Child-proof rear door locks

Rear parking assist camera

Engine immobilizer

Anti-theft alarm system

Driver & passenger seat belt warning

Audible & visual headlight-ON & parking light-ON warning

Rear window demister with timer

High Density Polyethylene (HDPE) fuel tank

Centre high mount LED stop lamp

Collapsible steering column

PROTECTION

Under-front steel plate skid/splash shield

Steel plate sump guards

Steel plate transfer protector#

Steel plate on leading edge of fuel tank

Fuel tank fire protector

EXTERIOR STYLE

Eagle-inspired sharp & muscular exterior design

Bi-LED projector headlamps with auto-levelling

LED rear position lamps

Sharp & sleek headlamp & taillamp design

Recessed front fog lamps with chrome garnish

LED Day-time Running Lights (DRL) & light guide integrated in headlamps

Two-tone metallic grey-body coloured front & rear bumpers

Multi-spoke diamond-cut alloy wheels

Double slat chrome radiator grille

Chrome door handles

Chrome tailgate garnish

Chrome fold-in power door mirrors with integrated turn indicators

Aluminium side steps

Shark-fin antenna with gun-metal finish

Wrap-around rear glass - quarter glass & rear windshield

Roof rails (max. load capacity 60 kg)

Dual-tone rear spoiler

INTERIOR STYLE

Twin-cockpit ergonomic interior design

Sporty lava black interior with silver highlights

Luxurious quilted soft leather seats

Soft pad on all side door armrests, door trims & front floor console armrest

Premium finish dashboard with soft-touch panels

Leather wrapped steering wheel

Piano black finish on gear shift bezel

Chrome finish on side doors inner levers, gear shift bezel, front console cup holders & air vent knobs

Bright silver finish on shift-on-the-fly 4x4 knob*, steering, auto AC console & IP center console

Premium Barleycorn Guilloche finish on door inserts

SEATING

Front anatomically designed bucket seats

6-way power adjustable driver seat

60:40 split 2nd row seats with fold away centre arm rest

One-touch fold & tumble 2nd row seats

50:50 split-fold 3rd row seats

One-touch fold 3rd row seats

Flat-fold 2nd & 3rd row seats

Adjustable headrests for all seats, including centre seat

IN-CABIN STORAGE

Glovebox with light

Upper utility box on IP

3 Power outlets-IP centre console, upper utility box 8 rear cargo area

3 USB ports-IP centre console, entertainment system & 2nd row floor console

Dual-purpose driver and front passenger cup holder tray

IP with two retractable cup holders-cum-utility boxes

Overhead console with twin map lights & flip-down sunglasses holder

Front floor console with two cup holders

2nd row armrest with two cup holders

Front & Rear door storage with bottle holders

3rd row trims with cup holders

3rd row floor console with cubby hole

Coat hooks on 2nd row assist grips

Cargo net hooks in cargo area

COMFORT & CONVENIENCE

Climate control air-conditioning with integrated heater & demister

Cabin cooling vents for all 3 rows of seats

Separate blower control for rear seats

Pollen and fine particle air filter

All power windows with driver side one-touch down/up & delay closing

Passive Entry & Start System (PESS)

Central locking with keyless entry

Power-adjustable & power-foldable door mirrors with turn indicator lights

Cruise control system

Integrated 22.8 cm (9 inch) touchscreen entertainment system with DVD/CD/USB/MP3/FM/AM/AUX

compatibility, with iPod®, Bluetooth® phone & audio streaming

"Live Surround Sound" roof-mounted sound system with 8 speakers

(front dash, front doors, rear doors and roof)

Tilt-adjustable steering wheel with power steering

Steering wheel with easy-select cruise and audio controls

3D Electro-luminescent meters with Multi-Information Display (MID) & chrome rings

"Terrain Command" 4x4 select dial with 2-High, 4-High and 4-Low range*

Windscreen wipers with variable intermittent sweep modes

Rear window wiper

Day/night interior rear view mirror

Sun visors with vanity mirror (co-driver side) and ticket retaining strap (driver side) Fixed

A-pillar assist-grips for 1st row

Roof mounted retractable door assist-grips for 1st & 2nd rows

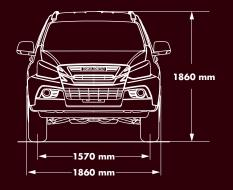
Fixed C-pillar assist-grips for 3rd row

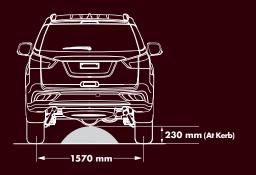
Height-adjustable upper mounts for front seat belts

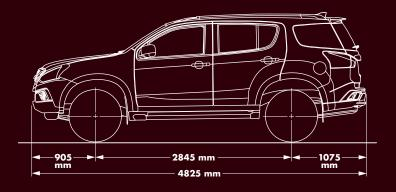
Premium carpet mats with safety locking clips (driver side) & foot protection guide (3rd row)

*only for 4x4 variant

DIMENSIONS







COLOURS













Nautilus blue

Red Spinel Mica

Silky White Pearl

Galena Grey

Black Mica

Silver Metallic







Disclaimer-Isuzu Motors India Pvt. Ltd. ("Isuzu") reserves the right to alter or discontinue any specification or any detail of the vehicle (including interiors or approved genuine accessories) without any prior information/notice to existing or prospective customers. The specifications and all details provided are authentic as on the date* of the printing/publication of this information. Kindly check with Isuzu Dealers for the latest/updated information on the specifications and/or any other details including details of vehicle price and approved genuine accessories. There could be slight variations in the colour of the actual vehicle body/interiors/genuine approved accessories and the colour seen in the printed photos. Kindly contact your nearest Isuzu Dealer to know and feel the exact colour of the vehicle body/interiors/genuine accessories are not part of the vehicle being sold to the customer. Accessories have to be purchased separately. Isuzu advices to use only approved genuine accessories and not to use any non-genuine fitments. Please contact our dealers for details of approved genuine accessories/fitments. All our vehicles manufactured after 1st April 2020 are compliant with Bharat Stage 6 Stage 2 emission norms.

ISUZU MOTORS INDIA PRIVATE LIMITED

9th Floor, Prestige Centre Court - Office Block, Nexus Vijaya Mall, No. 183, N. S. K Salai, Vadapalani, Chennai - 600 026, Tamil Nadu, India. Toll Free No.: 1800 4199 188



For more information, visit us at: www.isuzu.in





o isuzumotorsindia | 🔰 @lsuzulndia



