





For more information, visit www.toyotabharat.com You can Talk to Toyota at **1800-425-0001** (BSNL/MTNL Toll Free No.)

or **+91-80-66293001** (Direct No.)


Note: Vehicles pictured and specifications detailed in this brochure may vary between models and equipment. Addition of extra features may change figures in this chart. Toyota Kirloskar Motor Pvt. Ltd. reserves the right to alter the details of specifications and equipment without a notice. Actual colour of the vehicle body & upholstery might differ slightly from the images depicted in this brochure. Features are grade specific.

Stay tuned for more updates: 

| Toyotalndia | Toyotalndia











## UNMATCHED UNRIVALED

The Innova Crysta has been India's favourite family car for over 15 years. It has been followed by many, but matched by none. Its power, comfort and safety are unparalleled and part of automobile folklore.

Now the legendary Innova's capabilities are further enhanced with an imposing new front silhouette that gives it a bold stance unlike any other car. The new Innova Crysta also gets stunning diamond-cut alloy wheels that make it look more sporty and formidable from all the rest. In short, the new Innova Crysta is in a league of its own.

Distinctly designed, its exterior body lines are only a prelude to the luxuries that's inside. Nothing can prepare you for the unbelievable space and plushness of its luxurious cabin.

Replete with cozy, leather# reclining seats that give you more legroom, and ride quality that's second to none, the new Innova Crysta is truly beyond compare. Add to that its raw, yet refined power delivery and you have a car that gives you a truly unmatched and unrivaled travelling experience.

## Imposing Trapezoid Piano Black Grille

New bold front grille with chrome surround and stylish bumper

#### Piercing Headlamps

Improves visibility and enhances the confident stance

## Front Clearance Sonar with MID Indication

Ensures safe parking in tight spaces

### Enticing Diamond-cut Alloys

Gives more style & presence to your drive

# UNMATCHED DESIGN

The new Innova Crysta's design is matchless.

Thanks to its distinctly styled, bold front grille and bumper, it exudes unmistakable road presence that takes it miles ahead of the rest.



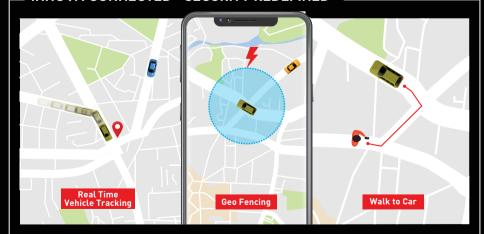
**Welcome Lamps** / Provides a warm welcome everytime you approach the new Innova Crysta



The elegant driver dashboard is the control centre of the new Innova Crysta. While it is decked with a new 8.0 display with Android Auto and Apple CarPlay, it is also loaded with advanced connectivity\* functions like Walk to Car, Geo Fencing and Real Time Vehicle Tracking. Moreover, it houses convenient, easy-to-reach features and a clever, crystal clear instrument cluster that keeps track of your journey wherever you go.







## UNMATCHED COMFORT



Plush Leather# Seats / Choose from a range of premium leather# seats in hazel brown, black and camel tan

**Upper Glove Box with Cooling** Keeps your beverages cold and refreshingly fresh Foldable Seatback Table with

Keeps your knick knacks safetly when on the go

One-touch Tumble Second Row Seat | Gives you easy access to the third row seats

The interior of the new Innova Crysta is unequalled in its refinement and class. While the sheer amount of space will thrill you, the built-to-last quality will mesmerise you.

Be it the choice of premium leather# seats, enhanced legroom or soft-touch materials, the new Innova Crysta spells unparalleled comfort.

So whether it's a long journey or a short trip, it gives you the calm and composure needed for you to arrive in style and confidence at your destination.



**Wood Finish Interior Panels** | Gives a premium and luxurious look



**Easy Slide Front Passenger Seat** Adjusts the rear legroom for more comfort

Smartphone Holder with USB Port Keeps you connected when on the move



The new Innova Crysta has oodles of power under its hood. Yet it is unwaveringly efficient as it returns more miles for the gallon. And that's not all. It also offers refined driving dynamics for a smoother, more surefooted ride thanks to its robust chassis, sturdy suspension and slick transmission.



ECO & POWER Drive Modes | ECO mode for optimum fuel economy and POWER mode for sharper acceleration response



6 Speed ECT with Sequential Shift

6 speed super intelligent electronically controlled automatic transmission that draws out the engine's maximum potential



#### **Powerful GD Diesel Engine**

The new Innova Crysta is powered by a GD diesel engine with further evolved low-speed torque. It has improved fuel economy while torque in the low and medium speed ranges have been considerably



#### **New Refined Petrol Engine**

The refined petrol engine, delivering a power output of 122 KW places the Innova Crysta notches above the rest. It has relatively low weight that reduces fuel consumption. Dual Variable Valve Timing with Intelligence and (Dual VVT-i) ensures a more smoother, efficient drive.



## **Improved Suspension with Pitch &**

Keeps cabin movement to a minimum and maintains a smooth ride on rough roads

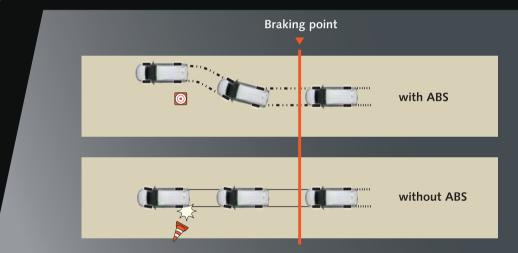
## UNMATCHED SAFETY




The new Innova Crysta is not only powerful and comfortable, it's safe too. Because, at Toyota we give your safety the utmost priority.

The new Innova Crysta protects you and your family with 7 SRS Airbags\* during any eventuality. Anti-lock braking, electronic brake force distribution, brake assist and the like ensure safety and stability even while high-speed braking.

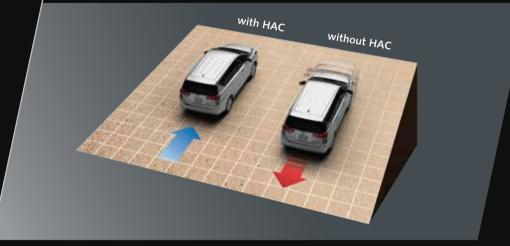
The tough chassis and the acclaimed GOA Body keeps body roll to a minimum and ensures maximum protection by evenly distributing any impact on the car throughout the body of the car.



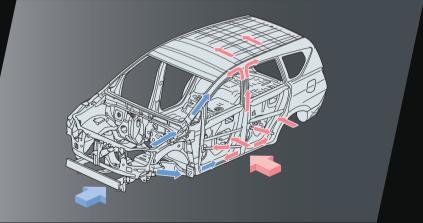
Anti-lock Braking System | Prevents wheels from locking and enables greater manoeuvrability and steering control



**Vehicle Stability Control**Automatically controls both vehicle brakes and engine output during over steer or under steer while the vehicle is making a turn, ensuring vehicle stability



Hill-start Assist Control | Automatically controls the brakes suppressing vehicle rollback when starting off on a slope, reducing the burden on the driver



GOA Body | High strength body structure that effectively absorbs impacts and distributes it evenly during unforeseen collisions, thereby reducing passenger and pedestrian injuries









Wireless Charger | Charges your smartphone smartly



Digital Video Recorder Records the traffic in front of the car for playback later



Tire-pressure Monitoring System Keeps track of tire pressure wherever you go

## **SPECIFICATIONS**

DRIVE MODES  MAX. OUTPUT  110 kW @ 3 400 rpm 122 kW @ 5 200 rpm 110 kW @ 3 400 rpm 3 400 rpm 5 200 rpm 110 kW @ 3 400 rpm 110 kW @ 3 400 rpm 110 kW @ 3 400 rpm	_
BRINGE   PERIOL   DISSEL   DISSEL   PERIOL   DISSEL   PERIOL   DISSEL   PERIOL   DISSEL   DISSEL   PERIOL   DISSEL   PERIOL   DISSEL   PERIOL   DISSEL   PERIOL   DISSEL   D	7 SEATER 694 cm³(cc) 122 kW @ 5 200 rpm lm @ 4 000 rpm
SEATING CAPACITY	7 SEATER 694 cm³(cc) 122 kW @ 5 200 rpm lm @ 4 000 rpm
DEPLACEMENT   2 393 cm²(cc)   2 694 cm²(cc)   2 393 cm²(cc)	694 cm³(cc)  122 kW @ 5 200 rpm  Vm @ 4 000 rpm  IUENTIAL SHIFT
DISPLACEMENT   2 393 cm²(cc)   2 694 cm²(cc)   2 393 cm²(cc)	122 kW @ 5 200 rpm Im @ 4 000 rpm
DRIVE MODES     CEO & POWER MODE     CEO & POWER MODE   CEO	122 kW @ 5 200 rpm Im @ 4 000 rpm
MAX OUTPUT  110 kW @ 3 400 rpm 122 kW @ 5 200 rpm 3 40 0rpm 3 40 0rpm 3 40 0rpm 130 kW @ 3 400 rpm 110 kW @ 3 40 rpm 110 kW @ 3 400 rpm 110 kW @	5 200 rpm
MAX. TORQUE  343 Mm @ 1 400 - 2 800 rpm  245 Mm @ 4 000 rpm  340 Nm @ 1 400 - 2 800 rpm  6 SPEED MANUAL  6 SPEED MANUAL  5 SPEED MANUAL  6 SPEED AUTOMATIC WITH SELE  TO MANUTI REPLICATION OF THE MANUAL SHIFT  TO MISTORIA SHIP MANUAL S	5 200 rpm
MAX. TORQUE  343 Nm @ 1 400 - 2 800 rpm  245 Nm @ 4 000 rpm 245 Nm @ 4 000 rpm 1 400 - 2 800 rpm 245 Nm @ 4 000 rpm 1 400 - 2 800 rpm 245 Nm @ 4 000 rpm 245 Nm @ 4 000 rpm 1 400 - 2 800 rpm 245 Nm @ 4 000 rpm 245 Nm @ 4 00	Vm @ 4 000 rpm
TRANSMISSION 5 SPEED MANUAL 6 SPEED AUTOMATIC WITH SEQUENTIAL SHIFT 5 SPEED MANUAL 5 SPEED MANUAL 6 SPEED AUTOMATIC WITH SEQUENTIAL SHIFT 5 SPEED MANUAL 5 SPEED MANUAL 6 SPEED AUTOMATIC WITH SEQUENTIAL SHIFT 5 SPEED MANUAL 5 SPEED MANUAL 5 SPEED MANUAL 6 SPEED AUTOMATIC WITH SEQUENTIAL SHIFT 5 SPEED MANUAL 6 SPEED AUTOMATIC WITH SEQUENTIAL SHIFT 5 SPEED MANUAL 5 S	UENTIAL SHIFT
TYRES  **SPEED MANUAL**  **NEW DESIGN PREMIUM BLACK & CHROME**  **OHATOMATIC LED PROJECTOR, HALDGEN WITH LED CLEARANCE LAMP  **OHATOMATIC LED PROJECTOR, HALDGEN WITH LED CLEARANCE	=
EXTERIOR RADIATOR GRILLE NEW DESIGN BLACK & SILVER MULTIREFLECTOR  OUTSIDE REAR VIEW MIRROR DOT COLOURED, ELECTRIC ADJUST & RETRACT WELCOME LIGHTS WITH SIDE TURN INDICATORS  OUTSIDE REAR VIEW MIRROR  INDIRECT BLUE AMBIENT ILLUMINATION  STEERING WHEEL  SPEED OMETER  MULTI INFORMATION DISPLAY (MID)  DOT TYPE MID WITH DRIVE INFORMATION  MULTI INFORMATION DISPLAY (MID)  MULTI INFORMATION DISPLAY (	JRN INDICATORS
RADIATOR GRILLE HEADLAMP OUTSIDE REAR VIEW MIRROR HEADLAMP OUTSIDE REAR VIEW MIRROR  BODY COLOURED, ELECTRIC ADJUST & RETRACT WELCOME LIGHTS WITH SIDE TURN INDICATORS  INTERIOR  INDIRECT BLUE AMBIENT ILLUMINATION  X  X  Y  STEERING WHEEL  URETHANE WITH SILVER ORNAMENT AND SWITCHES FOR AUDIO, TELEPHONE, MULTI INFORMATION DISPLAY  SPEEDOMETER  WITH MULTI INFORMATION DISPLAY  MULTI DISPLAY, AUDIO DISPLAY, PHONE CALLER  MULTI DISPLAY, AUDIO DISPLAY, PHONE CALLER  MULTI DISPLAY, AUDIO DISPLAY, WARNING MESSAGE  MULTI, CRUISE CONTROL DISPLAY, WARNING MESSAGE  MULTI DISPLAY, AUDIO DISPLAY, WARNING MESSAGE  MULTI DISPLAY, WARNING MESSAGE  MULTI CRAMBATION DISPLAY, WARNING MESSAGE  MULTI DISPLAY, WARNING MESSAGE  MULTI CRAMBATION DISPLAY, WARNING MESSAGE  MULTI DISPLAY, WARNING MESSAGE  MULTI CRAMBATION DISPLAY, WARNING MESSAGE  MULTI DISPLAY, WARNING MESSAGE  MULTI DISPLAY	IRN INDICATORS
HEADLAMP OUTSIDE REAR VIEW MIRROR  OUTSIDE REAR VIEW MIRROR  INTERIOR  INDIRECT BLUE AMBIENT ILLUMINATION  STEERING WHEEL  URETHANE WITH SILVER ORNAMENT AND SWITCHES FOR AUDIO, TELEPHONE, MULTI INFORMATION DISPLAY  SPEEDOMETER  WITH MULTI INFORMATION DISPLAY  MULTI INFORMATION (FUEL CONSUMPTION, CRUISING RANGE, AVERAGE SPEED, ELAPSED TIME, ECO INDICATOR), OUTSIDE TEMPERATURE, SHIFT POSITION INDICATOR  MULTI INFORMATION INDICATOR  MULTI INFORMATIOR  MULTI INFORMATION DISPLAY, WARNING MESSAGE  MULTI SIDE TO CHROME, ELECTRIC ADJUST & RETRACT WELCOME LIGHTS WITH SIDE TO CHROME, SUCCE RECOGNITION, MULTI INFORMATION DISPLAY  LEATHER WRAP WITH SILVER & WOOD FINISH ORNAMENT AND SWITCHES FOR AUDIO, TELEPHONE, VOICE RECOGNITION, MULTI INFORMATION DISPLAY  BLUE ILLUMINATION, 3D DESIGN WITH TFT MULTI INFORMATION DISPLAY & ILLUMINATION CONTROL  TFT MID WITH DRIVE INFORMATION (FUEL CONSUMPTION, CRUISING RANGE, AVERAGE SPEED, ELAPSED TIME, ECO DRIVE INDICATOR & COO SCORE, ECO WALLET, CRUISE CONTROL DISPLAY, UNTSIDE TEMPERATURE, AUDIO DISPLAY, HONCE CALLER DISPLAY, WARNING MESSAGE  MULTI INFORMATION FOR AUTON DISPLAY WARNING MESSAGE  MULTI INF	JRN INDICATORS
OUTSIDE REAR VIEW MIRROR INTERIOR  I	JRN INDICATORS
INDIRECT BLUE AMBIENT ILLUMINATION  X  X  STEERING WHEEL  URETHANE WITH SILVER ORNAMENT AND SWITCHES FOR AUDIO, TELEPHONE, MULTI INFORMATION DISPLAY  SPEEDOMETER  WITH MULTI INFORMATION DISPLAY  MULTI INFORMATION (FUEL CONSUMPTION, CRUISING RANGE, AVERAGE SPEED, ELAPSED TIME, ECO DRIVE INDICATOR)  ELAPSED TIME, ECO INDICATOR) OUTSIDE TEMPERATURE  SHIFT POSITION INDICATOR  NOT TYPE MID WITH DRIVE INFORMATION INDICATOR  A REOS SCORE, ECO WALLET, CRUISE CONTROL DISPLAY, WARNING MESSAGE  WALLET, CRUISE CONTROL DISPLAY, WARNING MESSAGE  NOT TYPE MID WITH DRIVE INFORMATION (FUEL CONSUMPTION, CRUISING RANGE, AVERAGE SPEED, ELAPSED TIME, ECO DRIVE INDICATOR & ECO SCORE, ECO WALLET, CRUISE CONTROL DISPLAY, WARNING MESSAGE  NOT TYPE MID WITH DRIVE INFORMATION (FUEL CONSUMPTION, CRUISING RANGE, AVERAGE SPEED, ELAPSED TIME, ECO DRIVE INDICATOR & ECO SCORE, ECO WALLET, CRUISE CONTROL DISPLAY, WARNING MESSAGE  NOT TYPE MID WITH DRIVE INFORMATION (FUEL CONSUMPTION, CRUISING RANGE, AVERAGE SPEED, ELAPSED TIME, ECO DRIVE INDICATOR & ECO SCORE, ECO WALLET, CRUISE CONTROL DISPLAY, WARNING MESSAGE  TFT MID WITH DRIVE INFORMATION (FUEL CONSUMPTION, CRUISING RANGE, AVERAGE SPEED, ELAPSED TIME, ECO DRIVE INDICATOR & ECO SCORE, ECO WALLET, CRUISE CONTROL DISPLAY, WARNING MESSAGE  THOM WITH DRIVE INFORMATION (FUEL CONSUMPTION, CRUISING RANGE, AVERAGE SPEED, ELAPSED TIME, ECO DRIVE INDICATOR & ECO SCORE, ECO WALLET, CRUISE CONTROL DISPLAY, WARNING MESSAGE  THOM WITH DRIVE INFORMATION (FUEL CONSUMPTION, CRUISING RANGE, AVERAGE SPEED, ELAPSED TIME, ECO DRIVE INDICATOR & ECO SCORE, ECO WALLET, CRUISE CONTROL DISPLAY, WARNING MESSAGE  THOM WITH DRIVE INFORMATION (FUEL CONSUMPTION, CRUISING RANGE, AVERAGE SPEED, ELAPSED TIME, ECO DRIVE INDICATOR & ECO SCORE, ECO WALLET, CRUISE CONTROL DISPLAY, WARNING MESSAGE  THOM WITH DRIVE INFORMATION (FUEL CONSUMPTION, CRUISING RANGE, AVERAGE SPEED, ELAPSED TIME, ECO DRIVE INDICATOR & ECO SCORE, ECO WALLET, CRUISE CONTROL DISPLAY, WARNING MESSAGE  THE MID WITH DRIVE INFORMATION (FUEL CONSUMPTION, CRUISIN	IRN INDICATORS
INDIRECT BLUE AMBIENT ILLUMINATION  STEERING WHEEL  SPEEDOMETER  WITH MULTI INFORMATION DISPLAY  MULTI INFORMATION DISPLAY  MULTI INFORMATION DISPLAY (MID)  WITH MULTI INFORMATION DISPLAY  MULTI INFORMATION DISPLAY (MID)  WITH MULTI INFORMATION DISPLAY  MULTI INFORMATION DISPLAY (MID)  WITH MULTI INFORMATION DISPLAY  BLUE ILLUMINATION, 3D DESIGN WITH TFT MULTI INFORMATION DISPLAY & ILLUMINATION CONTROL  TFT MID WITH DRIVE INFORMATION (FUEL CONSUMPTION, CRUISING RANGE, AVERAGE SPEED, ELAPSED TIME, ECO DRIVE INDICATOR BLOS CORRE, ECO WALLET, CRUISE CONTROL DISPLAY, BUDIO DISPLAY, PHONE CALLER DISPLAY, WARNING MESSAGE  TEMPERATURE, AVIGINO DISPLAY, PHONE CALLER DISPLAY, WARNING MESSAGE  NULTI INFORMATION DISPLAY WARNING MESSAGE  TEMPERATURE, AVIGNATION DISPLAY, WARNING MESSAGE  TEMPERATURE, AVIGNATION DISPLAY, WARNING MESSAGE  TO SUMPTION, CRUISING RANGE, AVERAGE SPEED, ELAPSED TIME, ECO DRIVE INDICATOR BLOS CORRE, ECO WALLET, CRUISE CONTROL DISPLAY, WARNING MESSAGE  TEMPERATURE, AVIGNATION DISPLAY, WARNING MESSAGE  THE MULTI INFORMATION DISPLAY WARNING MESSAGE  THE MULTI INFO	
STEERING WHEEL  URETHANE WITH SILVER ORNAMENT AND SWITCHES FOR AUDIO, TELEPHONE, MULTI INFORMATION DISPLAY  SPEEDOMETER  WITH MULTI INFORMATION DISPLAY  MULTI INFORMATION DISPLAY  MULTI INFORMATION DISPLAY  MULTI INFORMATION DISPLAY (MID)  MULTI INFORMATION (FUEL CONSUMPTION, CRUISING RANGE, AVERAGE SPEED, ELAPSED TIME, ECO DARIVE INIOCATOR (CONSUMPTION, CRUISING RANGE, AVERAGE SPEED, ELAPSED TIME, ECO DARIVE INIOCATOR (CONSUMPTION, CRUISING RANGE, AVERAGE SPEED, ELAPSED TIME, ECO DRIVE INIOCATOR (CONSUMPTION, CRUISING RANGE, AVERAGE SPEED, ELAPSED TIME, ECO DRIVE INIOCATOR (CONSUMPTION, CRUISING RANGE, AVERAGE SPEED, ELAPSED TIME, ECO SCORE, ECO WALLET, CRUISE CONTROL DISPLAY, OUTSIDE TEMPERATURE, AVIGATION DISPLAY, WARNING MESSAGE  MULTI INFORMATION DISPLAY (MID)  MULTI INFORMATION DISPLAY (MID)  MULTI INFORMATION DISPLAY (MID)  MULTI INFORMATION (FUEL CONSUMPTION, CRUISING RANGE, AVERAGE SPEED, ELAPSED TIME, ECO SCORE, ECO SCORE, ECO SCORE, ECO WALLET, CRUISE CONTROL DISPLAY, OUTSIDE TEMPERATURE, AVIGATIO	
SPEEDOMETER  WITH MULTI INFORMATION DISPLAY  SPEEDOMETER  WITH MULTI INFORMATION DISPLAY  MULTI INFORMATION DISPLAY  MULTI INFORMATION DISPLAY (MID)  MULTI INFORMATION (FUEL CONSUMPTION, CRUISING RANGE, AVERAGE SPEED, ELAPSED TIME, ECO DRIVE INFORMATION (FUEL CONSUMPTION, CRUISING RANGE, AVERAGE SPEED, ELAPSED TIME, ECO DRIVE INFORMATION (FUEL CONSUMPTION, CRUISING RANGE, AVERAGE SPEED, ELAPSED TIME, ECO DRIVE INFORMATION (FUEL CONSUMPTION, CRUISING RANGE, AVERAGE SPEED, ELAPSED TIME, ECO DRIVE INFORMATION (FUEL CONSUMPTION, CRUISING RANGE, AVERAGE SPEED, ELAPSED TIME, ECO DRIVE INFORMATION (FUEL CONSUMPTION, CRUISING RANGE, AVERAGE SPEED, ELAPSED TIME, ECO DRIVE INFORMATION (FUEL CONSUMPTION, CRUISING RANGE, AVERAGE SPEED, ELAPSED TIME, ECO DRIVE INFORMATION (FUEL CONSUMPTION, CRUISING RANGE, AVERAGE SPEED, ELAPSED TIME, ECO DRIVE INFORMATION (F	
MULTI INFORMATION DISPLAY (MID)  MESSAGE, AVERAGE SPEED, ELAPSED TIME, ECO DRIVE INDICATOR & ECO SCORE, ECO WALLET, CRUISE CONTROL DISPLAY, HONE CALLER DISPLAY, WARNING MESSAGE  MULTI INFORMATION (FUEL CONSUMPTION, CRUISING RANGE, AVERAGE SPEED, ELAPSED TIME, ECO DRIVE INDICATOR & ECO SCORE, ECO WALLET, CRUISE CONTROL DISPLAY, HONE CALLER DISPLAY, WARNING MESSAGE  MULTI INFORMATION (FUEL CONSUMPTION, CRUISING RANGE, AVERAGE SPEED, ELAPSED TIME, ECO DRIVE INDICATOR & ECO SCORE, ECO WALLET, CRUISE CONTROL DISPLAY, HONE CALLER DISPLAY, WARNING MESSAGE  MULTI INFORMATION (FUEL CONSUMPTION, CRUISING RANGE, AVERAGE SPEED, ELAPSED TIME, ECO DRIVE INDICATOR & ECO SCORE, ECO WALLET, CRUISE CONTROL DISPLAY, HONE CALLER DISPLAY, WARNING MESSAGE  MULTI INFORMATION (FUEL CONSUMPTION, CRUISING RANGE, AVERAGE SPEED, ELAPSED TIME, ECO DRIVE INDICATOR & ECO SCORE, ECO WALLET, CRUISE CONTROL DISPLAY, HONE CALLER DISPLAY, WARNING MESSAGE  MULTI INFORMATION (FUEL CONSUMPTION, CRUISING RANGE, AVERAGE SPEED, ELAPSED TIME, ECO DRIVE INDICATOR & ECO SCORE, ECO WALLET, CRUISE CONTROL DISPLAY, HONE CALLER DISPLAY, WARNING MESSAGE  MULTI INFORMATION (FUEL CONSUMPTION, CRUISING RANGE, AVERAGE SPEED, ELAPSED TIME, ECO DRIVE INDICATOR & ECO SCORE, ECO WALLET, CRUISE CONTROL DISPLAY, PHONE CALLER DISPLAY, WARNING MESSAGE, SHIFT POSITION INDICATOR  MULTI INFORMATION (FUEL CONSUMPTION, CRUISING RANGE, AVERAGE SPEED, ELAPSED TIME, ECO DRIVE INDICATOR & ECO SCORE, ECO WALLET, CRUISE CONTROL DISPLAY, WARNING MESSAGE  MULTI INFORMATION (FUEL CONSUMPTION, CRUISING RANGE, AVERAGE SPEED, ELAPSED T	
DOT TYPE MID WITH DRIVE INFORMATION (FOEL CONSUMPTION, CRUISING RANGE, AVERAGE SPEED, ELAPSED TIME, ECO DRIVE INDICATOR RANGE, AVERAGE SPEED, ELAPSED TIME, ECO DRIVE INDICATOR SPEED, ELAPSED TIME, ECO	
SEATS, COMFORT & CONVENIENCE	AVERAGE SPEED, DICATOR & ECO NTROL DISPLAY), DISPLAY, PHONE ESSAGE, SHIFT
AIR CONDITIONER MANUAL CONTROL (FRONT & REAR)  AUTOMATIC CLIMATE CONTROL WITH COOL START AND REGISTER ORNAMENT	
FRONT SEAT  SEPARATE SEATS WITH SLIDE & RECLINE, DRIVER SEAT HEIGHT ADJUST	
8-WAY POWER ADJUST DRIVER SEAT X X X $\sqrt{}$	
SEAT COVER MATERIAL  BLACK FABRIC  PREMIUM BLACK FABRIC WITH STITCHED 'CRYSTA' INSIGNIA~  PREMIUM BLACK FABRIC  PREMIUM BLACK FABRIC  PREMIUM BLACK FABRIC  OPTION OF PERFORATED BLACK OR CAMEL TAN LEATHER* WITH EMBOSSED "CRYSTA" INSIGNIA## HAZEL BROWN OR CAMEL TAN PERFORATED LEATHER WITH EMBOSSED 'CRYSTA' INSIGNIA##	BROWN LEATHER
AUDIO 2032 m, DISPLAY AUDIO, CAPACITIVE TOUCH SCREEN, FLICK & DRAG FUNCTION, BLUETOOTH	
SMART PHONE CONNECTED AUDIO [ANDROID AUTO & APPLE CARPLAY]	
POWER OUTLET 12 V x 2 UNITS USB FAST CHARGING PORT^^, 12 V x 2 UNITS	
HEAT REJECTION GLASS X X $\sqrt{}$ X $\sqrt{}$	Х
SMART ENTRY SYSTEM x √ √ √	
WIRELESS DOOR LOCK WITH JACK-KNIFE KEY WITH SMART ENTRY KEY & PUSH START / STOP BUTTON	
EASY CLOSER BACK DOOR X X √ √ √	
CRUISE CONTROL X √ √ √	
SEAT BACK TABLE X X √ √ WITH WOOD-FINISH OR	NAMENT
TILT & TELESCOPIC STEERING COLUMN $\lor$ $\lor$ $\lor$	
SAFETY & SECURITY	
SRS AIRBAG**  DRIVER, FRONT PASSENGER & DRIVER KNEE AIRBAGS** (3 UNITS)  DRIVER, FRONT PASSENGER, DRIVER KNEE, FRONT SIDE, CURTAIN SHIELD AIR	BAGS** (7 UNITS)
ABS WITH EBD & BA	
VEHICLE STABILITY CONTROL  √  √  √  √  √  √  ✓  ✓  ✓  ✓  ✓  ✓  ✓	
HILL START ASSIST CONTROL	
FRONT & REAR CLEARANCE SONAR WITH MID INDICATION   REAR ONLY  V  V  V  V  V  V  V  V  V  V  V  V  V	
*Mix of Genuine and Synthetic Leather. *Grade E G & G Plus are made to order. *Diesel variants only. *For the detailed specification sheet please refer brochure. **For more details on the functioning of Airbags please refer to the owner's manual. *Available only in	√

















Sparkling Black Crystal Shine

Blackish Red

Avant-garde Bronze

White Pearl Crystal Shine\*

Super White